
BUSTER+ PUNCH







## **EUROPEAN CUSTOM ELECTRICITY.** ]

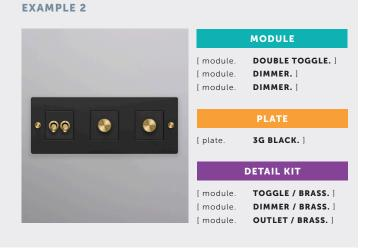
Buster + Punch's Electricity collection is a one-stop solution that effortlessly ties together entire spaces, homes and contract interiors. The units feature a flat plate and are crowned with our trademark coin screws and diamond-cut knurled knobs and toggles – for unrivalled tactility.

Select from complete solid metal fixtures in white, steel, brass, smoked bronze and black with additional detail kits for customisation. The range is optimised, fully engineered and code approved for European residential and contract applications.

## [ how. CREATE YOUR OWN CUSTOM SWITCH, DIMMER OR MODULE DESIGNS. ]



## **EXAMPLE 1** MODULE TOGGLE. I module. [ module. TOGGLE. ] DIMMER. ] í module. [ plate. 3G BRASS. ] **DETAIL KIT** [ module. TOGGLE / BRASS. 1 TOGGLE / BRASS. ] [ module. [ module. DIMMER / BRASS. ]







## **TOGGLE SWITCHES**

[ knurl. CROSS. ]
[ range. ELECTRICITY. ]
[ born. LONDON. ]

A solid metal toggle switch with diamond-cut knurling. The switch is finished with a solid metal flat plate and our signature coin screws. Available in five different finishes, they can be used in combination with our matching dimmers, sockets and USB outlets














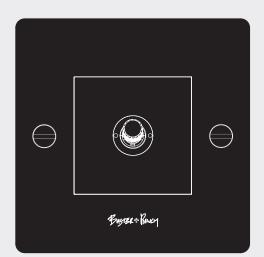




[ type. 1G TOGGLE SWITCH. ]

[ info. MEASUREMENTS. ]

90 mm



90 mm

## [ info. **SPECIFICATIONS.**]

A 1G toggle switch. The toggle arm is made from solid metal and features our signature, diamond-cut, cross knurl pattern. This switch is 2 way.

## [ info. SPECIFICATIONS. ]

Module Code: CTM-142035 (1 per unit)

Style: On / Off Toggle Switch

10AX 250VAC ONLY

2 way switching (can be controlled from 2 locations)

\*Certified for use in UK, Europe and Russia :

UKCA / CE / EAC

## [ info. CARE INSTRUCTIONS. ]

Wipe with damp cloth with no loose hairs, avoid using any chemicals. Please note that finishes may age naturally with time and regular use.

## [ info. FINISH & SKU NUMBERS. ]

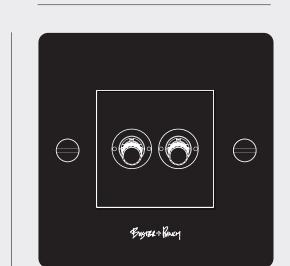
| [ finish. ]   | [sku. ]    |
|---------------|------------|
| White         | CTG-141964 |
| Steel         | CTG-071967 |
| Brass         | CTG-051966 |
| Smoked Bronze | CTG-091968 |
| Black         | CTG-021965 |

## [ please. NOTE. ]

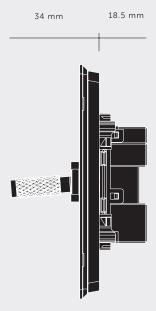
[ type. 2G TOGGLE SWITCH. ]

90 mm

[ info. MEASUREMENTS. ]



90 mm



## [ info. SPECIFICATIONS. ]

A 1G double toggle switch. The toggle arm is made from solid metal and features our signature, diamond-cut, cross knurl pattern. This switch is 2 way.

## [ info. SPECIFICATIONS. ]

Module Code: CTM-142035 (2 per unit)

Style: On / Off Toggle Switch

10AX 250VAC ONLY

 $\ensuremath{\text{2}}$  way switching (can be controlled from 2 locations)

\*Compatible with 2-3 Way switching

\*Certified for use in UK, Europe and Russia: CE / EAC

## [ info. CARE INSTRUCTIONS. ]

Wipe with damp cloth with no loose hairs, avoid using any chemicals. Please note that finishes may age naturally with time and regular use.

## [ info. FINISH & SKU NUMBERS. ]

| [ finish. ]   | [sku.]     |
|---------------|------------|
| White         | CTG-141969 |
| Steel         | CTG-071972 |
| Brass         | CTG-051971 |
| Smoked Bronze | CTG-091973 |
| Black         | CTG-021970 |

## [ please. NOTE.]

[ info. FAQ SHEET. ]

| CATEGORY  | QUESTION   | ANSWER   |
|-----------|--|--|
| TOGGLE    | Do you stock an intermediate (3 way switch)?   | Yes, you can select the intermediate switch module in the 'custom plates and modules' option. Intermediate 3 way Toggle Switch (CTM-142037)  |
| TOGGLE    | Are your switches suitable for smart homes?  | We produce a Single Throw 2-way retractive switch (CTM-142036); it is sprung and sends a momentary signal returning to its original state after being pressed.  It's useful in smart home applications because that signal can be programmed to trigger a wide variety of functions. |
| CUSTOMISE | Can I customise the appearance of my toggle switch?                                  | Our toggle modules are customisable with interchangeable 'detail kits' in five finishes.  Refer to our website for options, or contact one of our sales representatives for more information.  |
| CUSTOMISE | I need more than 2 switches in the same location. Do I need to have separate plates? | Aside from our single and double toggle complete products, we supply plates up to 4G with interchangeable modules and detail kits for ultra-flexibility.  Please refer to our website for purchasing options, or contact one of our sales representatives for more information.      |
| CUSTOMISE | Can I combine different modules on the same plate?                                   | Our plates are designed to fit a combination of sockets, dimmers and toggles. Please refer to our website for options, or contact one of our sales representatives for more information.   |
| INSTALL   | Can I install my toggle myself?  | We strongly recommend that our products are always installed by a qualified electrician. Always refer to the safety notices within the instruction manual before attempting any electrical installation.   |





## DIMMERS

[ knurl. CROSS. ]

[ range. **ELECTRICITY.** ]

[born. LONDON.]

A solid metal dimmer switch with diamond-cut knurling. The switch is finished with a solid metal flat plate and our signature coin screws. Available in five different finishes, they can be used in combination with our matching toggle switches, sockets and USB outlets.










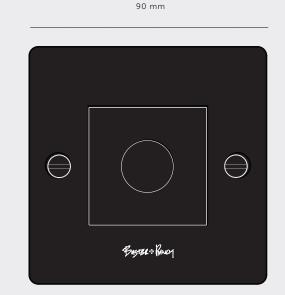


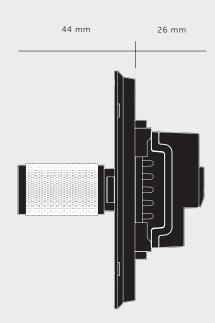






[ info. MEASUREMENTS. ]





#### [ info. **SPECIFICATIONS.**]

90 mm

A 1G dimmer switch. Includes matching solid metal dimmer knob with our signature cross-knurl and coin screws.

Retractive switch compatible only, 250W LED (max).

## [ info. SPECIFICATIONS. ]

Module Code: CDM-142038 (1 per unit)

Style: Push ON/OFF rotary dimmer with multi location

dimming via retractive switches.

Input: 240VAC ~ 50Hz

Dimming Type:

Auto Detect Trailing / Leading edge dimming

10-350W: When used with incandescent lamps

3-250W: When used with dimmable LED lamps.

Operating Temperature: 0-55 C Humidity: 10-90% R.H .

Certified for use in UK, Europe and Russia: UKCA / CE / EAC

\*Not compatible with regular retractive switching

## [ info. CARE INSTRUCTIONS. ]

Wipe with damp cloth with no loose hairs, avoid using any chemicals. Please note that finishes may age naturally with time and regular use.

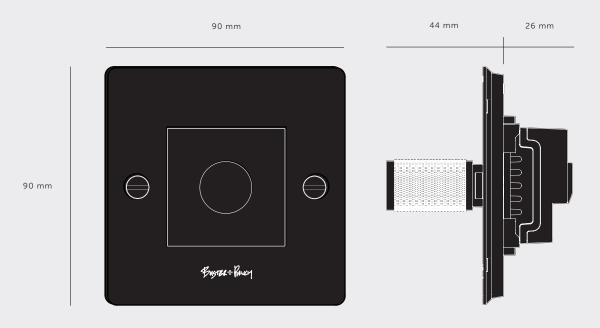
## [ info. FINISH & SKU NUMBERS. ]

| [ finish. ]   | [sku.]     |
|---------------|------------|
| White         | CDR-141974 |
| Steel         | CDR-071977 |
| Brass         | CDR-051976 |
| Smoked Bronze | CDR-091978 |
| Black         | CDR-021975 |

## [ please. NOTE.]

## [ type. DIMMER MODULE / 100W LED / 2 WAY ]

[ info. MEASUREMENTS. ]



## [ info. SPECIFICATIONS. ]

A 1G dimmer switch. Includes matching solid metal dimmer knob with our signature cross-knurl and coin screws.

2-3 way switch compatible only, 100w LED (max).

## [ info. SPECIFICATIONS. ]

Module Code: CDM-012405 (1 per unit)

Style: Push ON/OFF rotary dimmer with 2 way switching

Compatible with regular 2-3 Way switching

Input: 250VAC 50Hz

Dimming Type: Trailing edge dimming

10-250W: When used with incandescent lamps

2-100W: When used with dimmable LED lamps.

Operating Temperature: 0 - 55 C Humidity: 10 - 90% R.H.

Certified for use in UK, Europe and Russia: UKCA / CE / EAC

\*Not compatible with retractive switching.

## [ info. CARE INSTRUCTIONS. ]

Wipe clean with a dry, non-abrasive microfiber cloth. Avoid use of chemical cleaners. Please note that finishes may age naturally with time and regular use.

## [ info. FINISH & SKU NUMBERS. ]

| [ finish. ]   | [sku.]     |
|---------------|------------|
| White         | CDR-142385 |
| Steel         | CDR-072388 |
| Brass         | CDR-052387 |
| Smoked Bronze | CDR-092389 |
| Black         | CDR-022386 |

## [ please. NOTE.]



# SOCKETS / SCHUKO TYPE F

[ knurl. CROSS. ]
[ range. ELECTRICITY. ]
[ born. LONDON. ]

A power outlet finished with a solid metal flat plate and our signature coin screws. Available in five different finishes, they can be used in combination with our matching dimmers and toggle switches.

















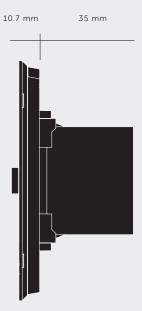
## [ type. 1G SCHUKO TYPE F SOCKET.]

90 mm

[ info. MEASUREMENTS. ]







## [ info. SPECIFICATIONS. ]

\*For white products, module is finished in white. For all other finishes (steel, brass, smoked bronze, black), module is finished in black.

## [ info. SPECIFICATIONS. ]

Module Code: CSM-021896/ CSM-141904 (1 per unit)

Style: Schuko Socket Type F

Outlet: 250 V  $\sim$  / 50-60 Hz / 16A

\*Certified for use in UK, Europe and Russia: UKCA / CE / EAC

## [ info. FINISH & SKU NUMBERS.]

| [ finish. ]   | [sku.]     |
|---------------|------------|
| White         | CSC-141979 |
| Steel         | CSC-071982 |
| Brass         | CSC-051981 |
| Smoked Bronze | CSC-091983 |
| Black         | CSC-021980 |

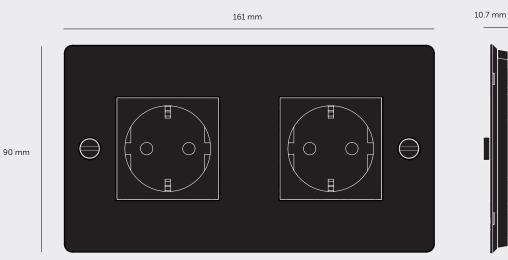
## [ info. CARE INSTRUCTIONS. ]

Wipe with damp cloth with no loose hairs, avoid using any chemicals. Please note that finishes may age naturally with time and regular use.

## [ please. NOTE.]

[ type. 2G SCHUKO TYPE F SOCKET.]

[ info. MEASUREMENTS. ]



## [ info. SPECIFICATIONS. ]

\*For white products, module is finished in white. For all other finishes (steel, brass, smoked bronze, black), module is finished in black.

## [ info. SPECIFICATIONS. ]

Module Code:CSM-021896/ CSM-141904 (2 per unit)

Style: Schuko Socket Type F

Outlet: 250 V  $\sim$  / 50-60 Hz / 16A

\*Certified for use in UK, Europe and Russia: UKCA / CE / EAC

| info. | FINISH | ક | SKU | NUMBERS.] |  |
|-------|--------|---|-----|-----------|--|
|-------|--------|---|-----|-----------|--|

| [ finish. ]   | [sku.]     |
|---------------|------------|
| White         | CSC-141984 |
| Steel         | CSC-071987 |
| Brass         | CSC-051986 |
| Smoked Bronze | CSC-091988 |
| Black         | CSC-021985 |

35 mm

## [ info. CARE INSTRUCTIONS. ]

Wipe with damp cloth with no loose hairs, avoid using any chemicals. Please note that finishes may age naturally with time and regular use.

## [ please. NOTE.]

[ type. SOCKET.]
[ info. FAQ SHEET.]

| CATEGORY                                | QUESTION   | ANSWER   |  |
|---|--|--|--|
| CUSTOMISE                               | Can I customise the appearance of my sockets?      | Our plates are customisable with interchangeable 'detail kits' in five finishes. Please refer to our website for colour options.   |  |
| CUSTOMISE                               | Can I combine different modules on the same plate? | Our plates are designed to accommodate a combination of modules, from 1G - 4G. Please refer to our website for purchasing options or contact one of our sales representatives for more information.      |  |
| INSTALL Can I install my socket myself? |  | We strongly recommend that our products are always installed by a qualified electrician. Always refer to the safety notices within the instruction manual before attempting any electrical installation. |  |
| INSTALL                                 | Will this socket work with my existing wall box?   | Please reference the key dimensions of the module and mounting holes when checking compatibility.  |  |





## EU PLATES / HORIZONTAL

[ with. INFILLS. ]

[ range. **ELECTRICITY.** ]

[ detail. COIN SCREW. ]

EU Plates are made in a variety of finishes with our signature solid metal coin screws. EU plates can be combined with module inserts to suit all your electrical, data, sound & AV needs. Module inserts can be purchased seperately.





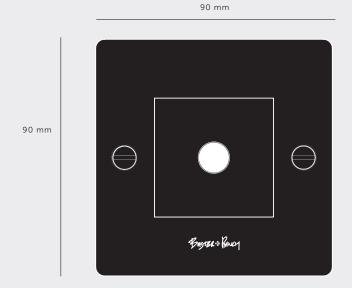







[ type. 1G WALL PLATE. ]

[ info. MEASUREMENTS. ]





10.7 mm



\*For white products, module is finished in white.
For all other finishes (steel, brass, smoked bronze, black),
module is finished in black.

## [ info. SPECIFICATIONS. ]

Each plate fits: up to 2 switches / 1 dimmer.

## [ info. RECOMMENDED. ]

Each plate fits: up to 2 switches / 1 dimmer.

1G back box - depth depending on module insert.

| [ info. FINISH & SKU NUMBERS.] |            |
|--------------------------------|------------|
| [ finish. ]                    | [sku.]     |
| White                          | CPL-141989 |
| Steel                          | CPL-071992 |
| Brass                          | CPL-051991 |
| Smoked Bronze                  | CPL-091993 |
| Black                          | CPL-021990 |

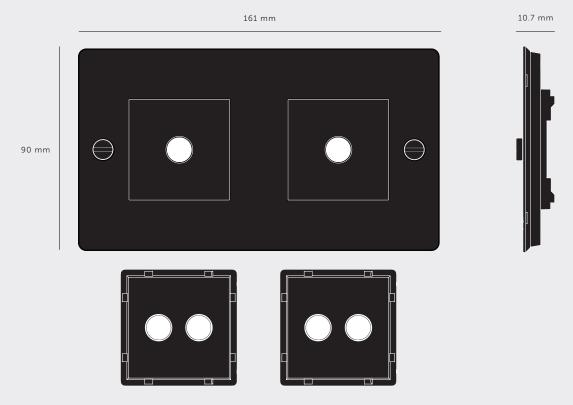
## [ info. CARE INSTRUCTIONS. ]

Wipe with damp cloth with no loose hairs, avoid using any chemicals. Please note that finishes may age naturally with time and regular use.

## [ please. NOTE.]

[ type. **2G WALL PLATE.** ]

[ info. MEASUREMENTS.]



\*For white products, module is finished in white.
For all other finishes (steel, brass, smoked bronze, black),
module is finished in black.

## [ info. SPECIFICATIONS. ]

Each plate opening fits up to:

2 switches / 1 dimmer / 1 power / 1 module insert.

## [ info. **RECOMMENDED.**]

2G back box - depth depending on module insert.

| [ info. FINISH & SKU NUMBERS. ] |            |
|---------------------------------|------------|
| [ finish. ]                     | [sku.]     |
| White                           | CPL-141994 |
| Steel                           | CPL-071997 |
| Brass                           | CPL-051996 |
| Smoked Bronze                   | CPL-091998 |
| Black                           | CPL-021995 |

## [ info. CARE INSTRUCTIONS. ]

Wipe with damp cloth with no loose hairs, avoid using any chemicals. Please note that finishes may age naturally with time and regular use.

## [ please. NOTE.]

[ type. **3G WALL PLATE.** ]

[ info. MEASUREMENTS.]

90 mm 10.7 mm

## [ info. SPECIFICATIONS. ]

Each plate opening fits up to 2 switches / 1 dimmer / 1 power / 1 module insert.

\*For white products, Socket  $\theta$  data inserts are finished in white. For all other finishes (steel, brass, smoked bronze, black), inserts are finished in black except for Swiss, Danish and Italian sockets, which are graphite.

## [ info. RECOMMENDED. ]

3G back box - depth depending on module insert.

| ] | info. | CARE | INSTR | UCTI | ONS. | 1 |
|---|-------|------|-------|------|------|---|
|   |       |      |       |      |      |   |

Wipe with damp cloth with no loose hairs, avoid using any chemicals. Please note that finishes may age naturally with time and regular use.

## [ info. FINISH & SKU NUMBERS.]

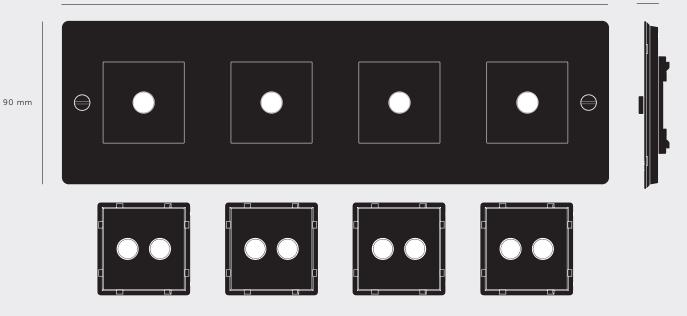
| [ finish. ]   | [sku. ]    |
|---------------|------------|
| White         | CPL-141999 |
| Steel         | CPL-072002 |
| Brass         | CPL-052001 |
| Smoked Bronze | CPL-092003 |
| Black         | CPL-022000 |
|               |            |

## [ please. NOTE.]

[ type. 4G WALL PLATE. ]

[ info. MEASUREMENTS.]

303 mm 10.7 mm



## [ info. SPECIFICATIONS. ]

Each plate opening fits up to 2 switches / 1 dimmer / 1 power / 1 module insert.

\*For white products, Socket  $\theta$  module inserts are finished in white. For all other finishes (steel, brass, smoked bronze, black), inserts are finished in black except for Swiss, Danish and Italian sockets, which are graphite.

## [ info. **RECOMMENDED.**]

4G back box - depth depending on module insert.

| [ info. FINISH & SKU NUMBERS. ] |            |  |  |
|---------------------------------|------------|--|--|
| [ finish. ]                     | [sku.]     |  |  |
| White                           | CPL-142004 |  |  |
| Steel                           | CPL-072007 |  |  |
| Brass                           | CPL-052006 |  |  |
| Smoked Bronze                   | CPL-092008 |  |  |
| Black                           | CPL-022005 |  |  |

## [ info. CARE INSTRUCTIONS. ]

Wipe with damp cloth with no loose hairs, avoid using any chemicals. Please note that finishes may age naturally with time and regular use.

## [ please. NOTE.]



# WALL PLATES / VERTICAL

[ knurl. CROSS. ]

[ range. **ELECTRICITY.** ]

[born. LONDON.]

EU Plates are made in a variety of finishes with our signature solid metal coin screws. EU plates can be combined with module inserts to suit all your electrical, data, sound & AV needs. Module inserts can be purchased seperately.





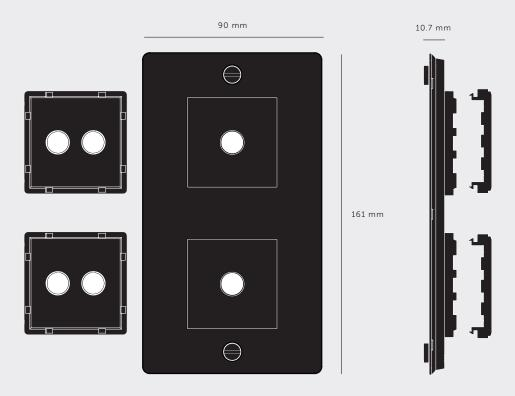






[ type. **2G WALL PLATE.** ]

[ info. MEASUREMENTS. ]



## [ info. SPECIFICATIONS. ]

Each plate opening fits up to 2 switches / 1 dimmer / 1 power / 1 module insert.

\*For white products, Socket  $\theta$  module inserts are finished in white. For all other finishes (steel, brass, smoked bronze, black), inserts are finished in black except for Swiss, Danish and Italian sockets, which are graphite.

## [ info. **RECOMMENDED.**]

2G back box - depth depending on module insert.

| [ info. FINISH & SKU NUMBERS. ] |            |  |
|---------------------------------|------------|--|
| [ finish. ]                     | [sku.]     |  |
| White                           | CPL-142390 |  |
| Steel                           | CPL-072393 |  |
| Brass                           | CPL-052392 |  |
| Smoked Bronze                   | CPL-092394 |  |
| Black                           | CPL-022391 |  |

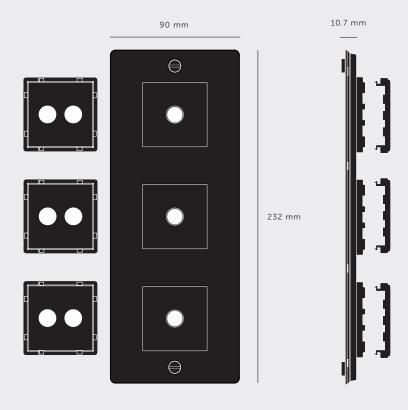
## [ info. CARE INSTRUCTIONS. ]

Wipe with damp cloth with no loose hairs, avoid using any chemicals. Please note that finishes may age naturally with time and regular use.

## [ please. NOTE.]

[ type. **3G WALL PLATE.** ]

[ info. MEASUREMENTS. ]



## [ info. SPECIFICATIONS. ]

Each plate opening fits up to 2 switches / 1 dimmer / 1 power / 1 module insert.

\*For white products, Socket  $\theta$  module inserts are finished in white. For all other finishes (steel, brass, smoked bronze, black), inserts are finished in black except for Swiss, Danish and Italian sockets, which are graphite.

## [ info. **RECOMMENDED.**]

3G back box - depth depending on module insert.

| [ info. FINISH & SKU NUMBERS. ] |            |  |  |
|---------------------------------|------------|--|--|
| [ finish. ]                     | [sku.]     |  |  |
| White                           | CPL-142395 |  |  |
| Steel                           | CPL-072398 |  |  |
| Brass                           | CPL-052397 |  |  |
| Smoked Bronze                   | CPL-092399 |  |  |
| Black                           | CPL-022396 |  |  |
|                                 |            |  |  |

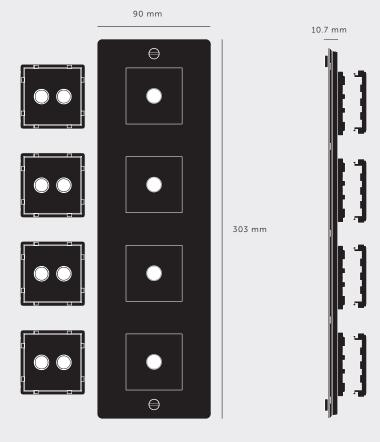
## [ info. CARE INSTRUCTIONS. ]

Wipe with damp cloth with no loose hairs, avoid using any chemicals. Please note that finishes may age naturally with time and regular use.

## [ please. NOTE.]

[ type. 4G WALL PLATE. ]

[ info. MEASUREMENTS. ]



## [ info. SPECIFICATIONS. ]

Each plate opening fits up to:-

2 switches / 1 dimmer / 1 power / 1 module insert.

\*For white products, Socket & module inserts are finished in white. For all other finishes (steel, brass, smoked bronze, black), inserts are finished in black except for Swiss, Danish and Italian sockets, which are graphite.

## [ info. **RECOMMENDED.**]

Each plate opening fits up to:-

2 switches / 1 dimmer / 1 power / 1 module insert.

4G back box - depth depending on module insert.

## [ info. CARE INSTRUCTIONS. ]

Wipe with damp cloth with no loose hairs, avoid using any chemicals. Please note that finishes may age naturally with time and regular use.

#### [ info. FINISH & SKU NUMBERS.]

| [ finish. ]   | [sku.]     |
|---------------|------------|
| White         | CPL-142400 |
| Steel         | CPL-072403 |
| Brass         | CPL-052402 |
| Smoked Bronze | CPL-092404 |
| Black         | CPL-022401 |

## [ please. NOTE.]



## WALL PLATES / NO INFILL

[ detail. COIN SCREW. ]
[ range. ELECTRICITY. ]

[born. LONDON.]

EU Plates are made in a variety of finishes with our signature solid metal coin screws. EU plates can be combined with module inserts to suit all your electrical, data, sound  $\vartheta$  AV needs. Module inserts can be purchased seperately.







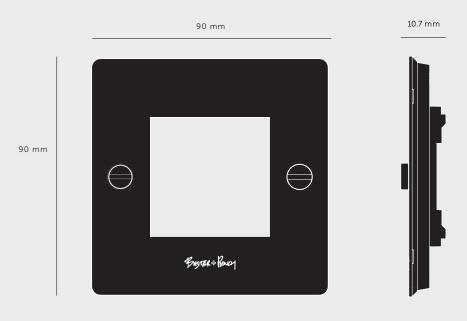






[ type. 1G WALL PLATE / NO INFILL. ]

[ info. MEASUREMENTS. ]



## [ info. SPECIFICATIONS. ]

Each plate fits 1 power / 1 module insert.

\*For white products, Socket  $\theta$  module inserts are finished in white. For all other finishes (steel, brass, smoked bronze, black), inserts are finished in black except for Swiss, Danish and Italian sockets, which are graphite.

## [ info. RECOMMENDED. ]

1G back box - depth depending on module insert.

| [ info. FINISH & SKU NUMBERS. ] |            |  |  |
|---------------------------------|------------|--|--|
| [ finish. ]                     | [sku.]     |  |  |
| White                           | CPL-142009 |  |  |
| Steel                           | CPL-072012 |  |  |
| Brass                           | CPL-052011 |  |  |
| Smoked Bronze                   | CPL-092013 |  |  |
| Black                           | CPL-022010 |  |  |


## [ info. CARE INSTRUCTIONS. ]

Wipe with damp cloth with no loose hairs, avoid using any chemicals. Please note that finishes may age naturally with time and regular use.

## [ please. NOTE.]

[ type. 2G WALL PLATE / NO INFILL. ]

[ info. MEASUREMENTS.]



## [ info. SPECIFICATIONS. ]

Each plate fits 1 power / 1 module insert.

\*For white products, Socket  $\theta$  module inserts are finished in white. For all other finishes (steel, brass, smoked bronze, black), inserts are finished in black except for Swiss, Danish and Italian sockets, which are graphite.

## [ info. RECOMMENDED. ]

Recommended back box:

2G back box - depth depending on module insert.

| [ info. FINISH & SKU NUMBERS. ] |  |  |
|---------------------------------|--|--|
| [sku.]                          |  |  |
| CPL-142014                      |  |  |
| CPL-072017                      |  |  |
| CPL-052016                      |  |  |
| CPL-092018                      |  |  |
| CPL-022015                      |  |  |
|                                 |  |  |


## [ info. CARE INSTRUCTIONS. ]

Wipe with damp cloth with no loose hairs, avoid using any chemicals. Please note that finishes may age naturally with time and regular use.

## [ please. NOTE.]

[ type. 3G WALL PLATE / NO INFILL. ]

[ info. MEASUREMENTS.]



## [ info. SPECIFICATIONS. ]

Each plate fits 1 power / 1 module insert.

\*For white products, Socket & module inserts are finished in white. For all other finishes (steel, brass, smoked bronze, black), inserts are finished in black except for Swiss, Danish and Italian sockets, which are graphite.

## [ info. SPECIFICATIONS. ]

3G back box - depth depending on module insert.

| [ info. FINISH & SKU NUMBERS. ] |            |  |
|---------------------------------|------------|--|
| [ finish. ]                     | [sku.]     |  |
| White                           | CPL-142019 |  |
| Steel                           | CPL-072022 |  |
| Brass                           | CPL-052021 |  |
| Smoked Bronze                   | CPL-092023 |  |
| Black                           | CPL-022020 |  |

## [ info. CARE INSTRUCTIONS. ]

Wipe with damp cloth with no loose hairs, avoid using any chemicals. Please note that finishes may age naturally with time and regular use.

## [ please. NOTE.]

[ type. 4G WALL PLATE / NO INFILL. ]

[ info. MEASUREMENTS.]

90 mm 10.7 mm

## [ info. SPECIFICATIONS. ]

Each plate fits 1 power / 1 module insert.

\*For white products, Socket & module inserts are finished in white. For all other finishes (steel, brass, smoked bronze, black), inserts are finished in black except for Swiss, Danish and Italian sockets, which are graphite.

## [ info. SPECIFICATIONS. ]

4G back box - depth depending on module insert.

| [ info. FINISH & SKU NUMBERS. ] |            |  |
|---------------------------------|------------|--|
| [ finish. ]                     | [sku.]     |  |
| White                           | CPL-142024 |  |
| Steel                           | CPL-072027 |  |
| Brass                           | CPL-052026 |  |
| Smoked Bronze                   | CPL-092028 |  |
| ■ Black                         | CPL-022025 |  |
|                                 |            |  |

## [ info. CARE INSTRUCTIONS. ]

Wipe with damp cloth with no loose hairs, avoid using any chemicals. Please note that finishes may age naturally with time and regular use.

## [ please. NOTE.]

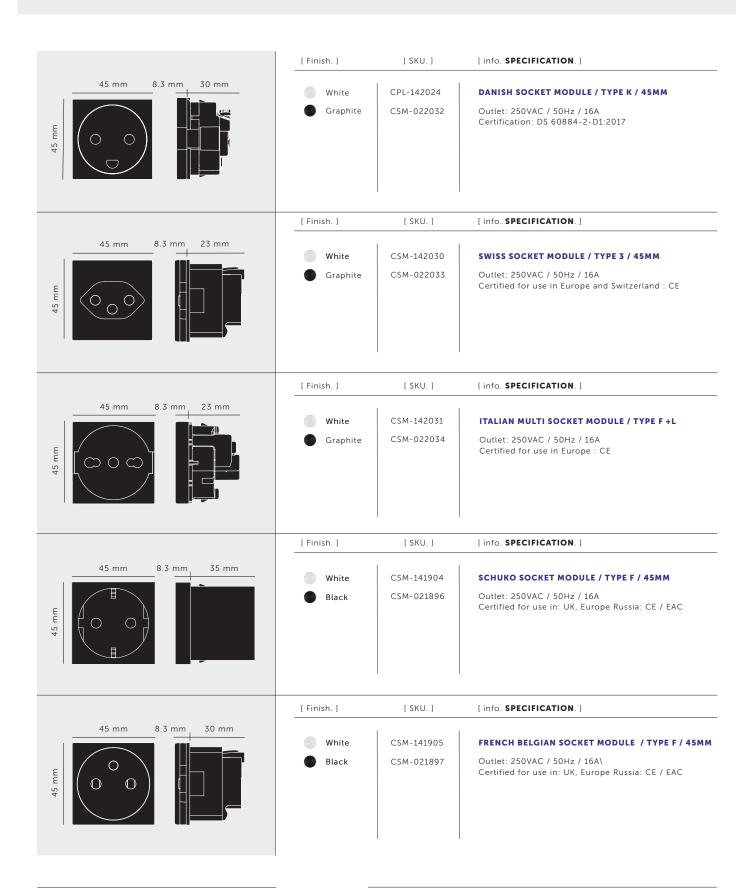
[ info. FAQ SHEET. ]

| CATEGORY   | QUESTION  | ANSWER  |
|------------|---|---|
| GENERAL    | Can I combine different modules on the same plate?                    | Our plates are designed to accommodate a combination of modules, from 1G - 4G. Please refer to our website for purchasing options or contact one of our sales representatives for more information.   |
| EU MODULES | What modules do you stock?  | We stock the following modules:  CTM-142035 Toggle Switch / 2 way CTM-142036 Retractive Toggle Switch / 2 way CDM-012406 Dimmer Module / 120W LED / 2 way CDM-012405 Dimmer Module / 100W LED / 2 way CTM-142037 Intermediate Toggle Switch / 3 way CDM-142038 Dimmer Module / 250W LED / Retractive Multi Location CDM-142039 Dummy Dimmer / 2 way CDM-142040 Intermediate Dummy Dimmer / 3 way CDM-142040 Intermediate Dummy Dimmer / 3 way CDM-142029 Danish Socket Type K / White CSM-022032 Danish Socket Type K / Graphite Black CSM-142033 Swiss Socket Type J / White CSM-022033 Swiss Socket Type J / Graphite Black CSM-142031 Italian Multi Socket Type F + L / White CSM-022034 Italian Multi Socket Type F + L / Graphite Black CSM-141903 Socket Type F / Black CSM-141904 Schuko Socket Type F / Black CSM-021896 Schuko Socket Type F / Black CSM-141905 France Belgium Socket / White CSM-021897 France Belgium Socket / White CSM-021898 USB A + USB C Quick Charge / White CXM-021898 USB A + USB C Quick Charge / Black CXM-141907 HDMI / White CXM-021901 RJ45 / Black CXM-141909 RJ45 / White CXM-021901 RJ45 / Black CXM-141911 Blank / White CXM-021903 Blank / Black |
| MODULES    | If I can't find the module insert I want in your range what can I do? | Although we have tried to develop a widely compatible plate system, we cannot guarantee compatibility with other 45mm modules on the open market. Please discuss with a sales rep for special requirements  |
| INSTALL    | Will the plates work with my existing wall box?                       | Please reference the key dimensions of the module and mounting holes when checking compatibility. We always recommend flush mounted wall boxes, which are widely available from major retailers   |



[ type. SOCKET MODULES. ]

[ info. SPEC SHEET. ]




## [ info. **CARE INSTRUCTIONS.** ]

Wipe with damp cloth with no loose hairs, avoid using any chemicals. All finishes are prone to ageing. Please note that finishes may age naturally with time and regular use.

## [ please. NOTE. ]

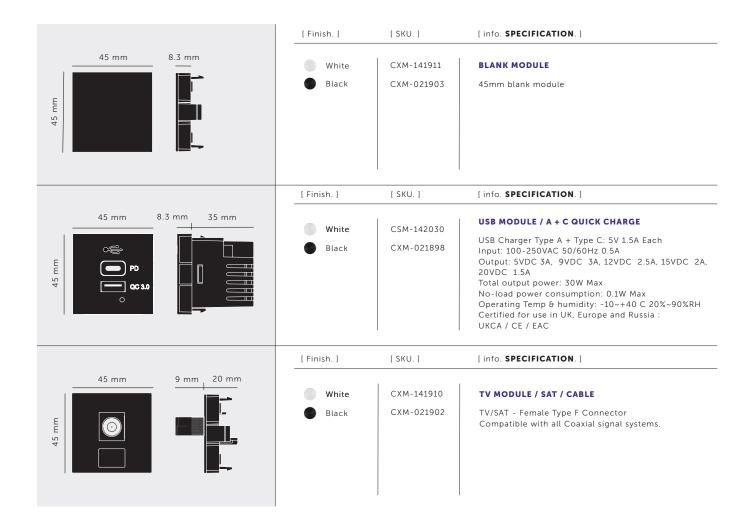
[ type. MODULES.]

[ info. SPEC SHEET. ]



[ type. MODULES.]

[ info. SPEC SHEET. ]



[ type. SWITCH MODULES. ]

[ info. SPEC SHEET. ]



[ please. NOTE. ]

[ type. DIMMER MODULES. ]

[ info. SPEC SHEET. ]



[ type. BACK BOXES.]

[ info. SPEC SHEET. ]

